MASCHIO



ENTRY

Fixed chamber round baler with chain





If you are looking for a sturdy and reliable baler that incorporates high performance with ease of use, look no further than ENTRY, the new MASCHIO chain-operated fixed-chamber baling machine. Its many features include an innovative frame with compound structure; newly designed door hinge, which improves coupling of the chain bearing sliding guides; an automatic chain tensioner; 79" wide standard pick-up; and a high-efficiency secondary feeder derived from the more advanced EXTREME model.



FEED SYSTEM

79" EXTRA WIDE PICK-UP



Ideal for short and dry mulched straw or to harvest delicate short and brittle fodder without damaging it.

BINDING SYSTEM

Two binding systems available: twine and net. The Entry round baler can be equipped with binding devices that are ideal for your work.



TWINE BINDING



NET BINDING



TRANSMISSION DIVIDED ON TWO SIDES



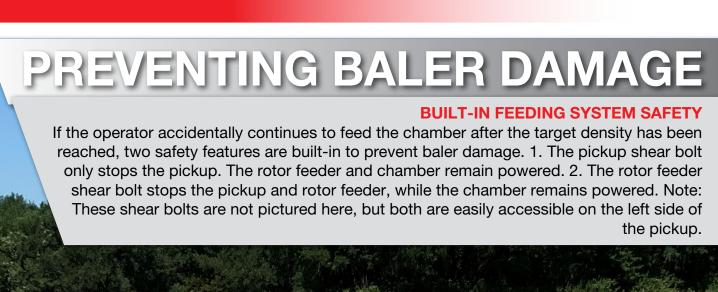
NET AND TWINE ROLL HOUSING




CONVEYOR CHAIN CLUTCH

A mechanically operated clutch will disengage the conveyor chain when the tailgate is open. This reduces chain stress, noise, and the chance for damage, while increasing the life of the baler and overall safety.







TECHNICAL DETAILS

The **ENTRY** model is a modestly priced, high performance machine for small to mid-sized farms and is suitable for harvesting all types of products. A variety of mechanical features simplify work and maintenance, making it easy to use.



MONITOR

Visible STOP light and audible alarm to indicate when a bale has reached its targeted density. One switch engages the binding from the operator's seat.




BALE COUNTER

Bale counter with reset button to track your daily output.



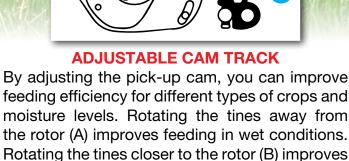
DENSITY ADJUSTMENT DEAL Up to 190 bars (2,755 psi).





SECONDARY FEEDER

The secondary feeder gently guides fodder from the fast-moving pick-up teeth to the bale chamber, preserving the crop's structure and ensuring highly nutritious bales. This feature also produces even bales without the need to weave along the windrow. Additional benefits include making it easier to start a new bale, reduced clogging, and improved hay and straw quality.



feeding in dry conditions.



BALE EJECTOR

After unloading, the bale ejector kicks the bale out of range of the chamber's closing door, letting you get right back to work.



AUTOMATIC OILING

Thanks to the MASCHIO automatic lubrication system, all the machine's transmission chains are constantly lubricated, lengthening the life and improving the performance of the round baler.

AGILE AND HANDY

MASCHIO balers are designed to facilitate maintenance, ensuring quality bales over the machine's long lifetime. Their efficient design, utilizing a small number of drive chains, makes for less wasted energy and low horsepower requirements.

ENTRY is a small, yet durable round baler for use with low horsepower tractors. Its size makes it perfect for narrow spaces and steep slopes.







CHAMBER	ENTRY 120	ENTRY 150	
Diameter	4'	5'	
Width	4'		
MACHINE DIMENSIONS			
Length	140"	148"	
Width	99	99"	
Height	80"	91"	
Weight	4718 lb.	5401 lb.	
TRACTOR			
PTO	540 min ⁻¹ - 40 hp	540 min ⁻¹ - 50 hp	
Hydraulic system	1 double acting socket, 1 single acting socket.		
Electric system	1 7-pole socket 12V		
PICK-UP			
Total harvesting width	79"		
Tooth pitch	2" ¾		
Туре	Alternative comb packer feeder with 16 teeth		
PRESSING			
Туре	Hydraulic		
N° chain shafts	33	41	
Torque limiter	Bolt		
BINDERS			
Twine	With settings	With settings from the cab	
Net	With settings from the cab		
CONTROLS			
Binders	Electric		
Door	Hydraulic		
Pick-up	Hydraulic		
TYRES			
Size	11.5/80 - 15.3 Opt. 400 / 60 - 15,5		
	Opt. 400 /	60 - 15,5	

MASCHIO GASPARDO North America, Inc.

112 3rd Avenue East Dewitt IA 52742 - USA Tel. +1 563 659 6400

MASCHIO GASPARDO S.p.A.

Headquarters and Production plant
Via Marcello, 73
I-35011 Campodarsego (PADOVA) - Italy
Tel. +39 049 9289810 - Fax +39 049 9289900
info@maschio.com - www.maschio.com